Limited-area ensemble activities at the

Hydro-Meteorological service of Emilia-Romagna: the COSMO-LEPS system

Andrea Montani,

C. Marsigli and T. Paccagnella

ARPA-SIMC

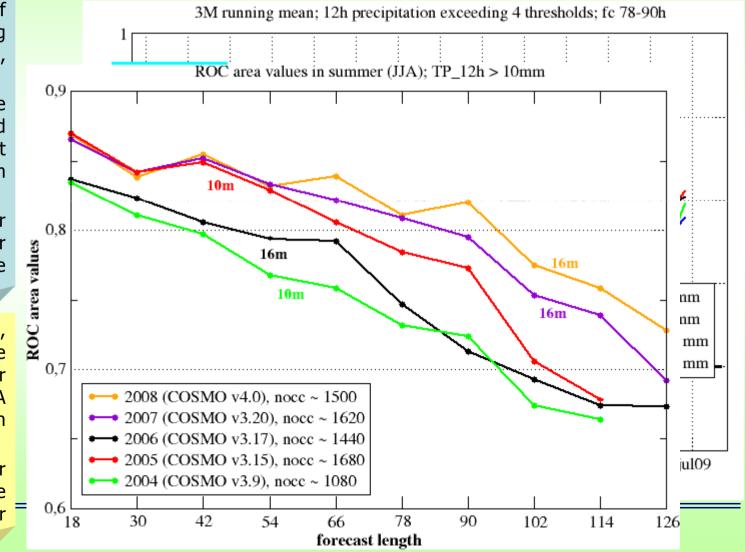
HydroMeteoClimate Service of Emilia-Romagna, Bologna, Italy

16th SRNWP & 31st EWGLAM meeting Athens, 28 September – 1 October 2009



ROC area: time series + seasonal scores

- > Area under the curve in the HIT rate vs FAR diagram; the higher, the better ...
- > Performance of the system also assessed for the **last 5 summers** (JJA), considering the "event" 10 mm/12h.
- Poor performance of the system in Spring and Summer 2006, despite upgrades.
 Good performance during DOP 2007 and
- some positive impact after 2007 system upgrades.
- Scores in 2009 similar to those of last year (worsening for the highest threshold).
- For seasonal scores, take into account the different statistics for each season (JJA 2004 less rainy than the others).
- Best performance for JJA 2008, more evident for longer ranges.



Present activity

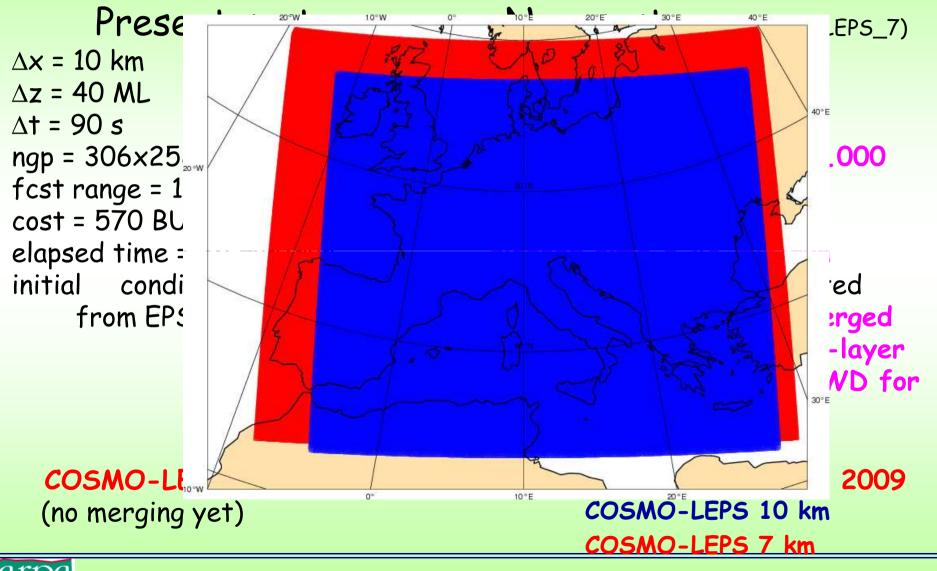
1) Implementation of COSMO-LEPS at 7 km



- 2) COSMO-LEPS for TIGGE-LAM
- 3) Multi-model clustering



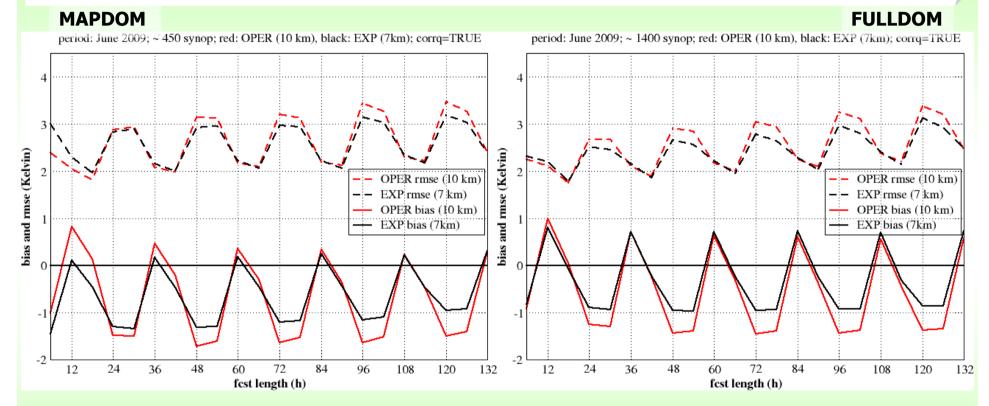
Implementation of COSMO-LEPS at 7 km





Bias and rmse of T2M Ensemble Mean

- > Consider bias (the closer to zero, the better) and rmse (the lower the better) for June 2009.
- > T2m forecasts are corrected with height.



- > Bias closer to zero and lower rmse for the 7-km suite.
- > Improvement is not "massive", but detectable for all forecast ranges, especially for day-time verification.
- > For both models, lower rmse over the FULL domain in comparison with the MAP D-PHASE domain.
- > The signal is stable (similar scores for 1-month or 3-month verification).

Thank you !

